



Radial Lead Resettable Polymer PTCs


SC135-2500CZ0D

Features

- RoHS Compliant and Halogen-Free
- Radial leaded Devices
- Cured,flame retardant epoxy polymer insulating material meets UL94V-0 requirements
- ◆ Operation Current: 2.5 A, Maximum Voltage: 120 Vdc, Operating Temperature: -40°C to +85°C

Applications

- USB hubs, ports and peripherals
- Power ports
- ♦ IEEE1394 ports
- ♦ Motor protection
- ◆ Automotive application
- Computers and peripherals
- General electronics



Electrical Parameters

Part Number	I hold (A) I trip	I trip (A)	V max (Vdc)	I _{max} (A)	P _{dtyp} (W)	Maximum Time To Trip		Resistance	
		trip (A)				Current (A)	Time (S)	R _{min} (Ω)	R1 _{max} (Ω)
SC135-2500CZ0D	2.5	5.0	120	20	2.0	12.5	35.0	0.075	0.24

I hold= Hold current: maximum current at which the device will not trip at 25°C still air.

P_{dtvp} = Typical power dissipation: typical amount of power dissipated by the device when in state air environment.

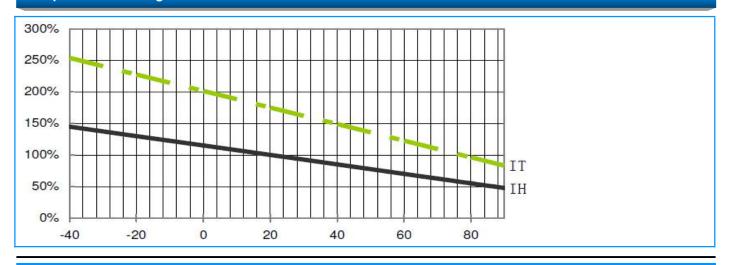
R _{min}= Minimum device resistance at 25°C prior to tripping.

R_{max}= Maximum device resistance at 25°C prior to tripping.

R1_{max}= Maximum resistance of device at 25 °C measured one hour after tripping.

Caution: Operation beyond the specified rating may result in damage and possible arcing and flame.

Temperature Derating Curve



SOCAY Electronics Corp., Ltd.

www.socay.com

I trip= Trip current: minimum current at which the device will always at 25°C still air.

V _{max}= Maximum voltage device can withstand without damage at rated current.

I $_{\mbox{\scriptsize max}}$ = Maximum fault current device can withstand without damage at rated voltage.

T $_{\text{trip}}\text{=}\text{Maximum time to trip(s)}$ at assigned current.





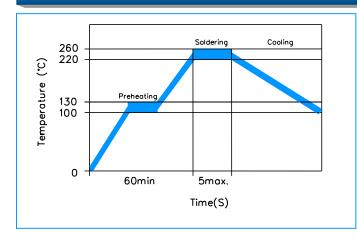
Radial Lead Resettable Polymer PTCs

SC135-2500CZ0D

Test Procedures and Requirement

Test	Test Conditions	Accept/Reject Criteria		
Resistance	In still air @25±2°C	$R_{min} \leq R \leq R_{max}$		
Hold Current	60 min, at I _{hold} , In still air @25±2°C	No trip		
Time to Trip	Specified current, V _{max} , @25±2°C	T≤Maximum Time To Trip		
Trip Cycle Life	V _{max} , I _{max} ,100 cycles	No arcing or burning		
Trip Endurance	Vmax,24hours	No arcing or burning		

Soldering Parameters



Pre-Heating Zone	Refer to the condition recommended by the manufacturer. Max. ramping rate should not exceed 4°C/Sec		
Soldering Zone	Max. solder temperature should not exceed 260°C		
Cooling Zone	Cooling by natural convection in air		

Physical Specifications

Lead Material	0.03-1.85A Tin-plated Copper clad steel 2.50-5.00A Tin-plated Copper		
Soldering Characteristics	Solder ability per MIL-STD-202, Method 208E		
Insulating Material	Cured, flame retardant epoxy polymer meets UL 94V-0 requirements.		
Device Labeling	Marked with 'SC', voltage, current rating		

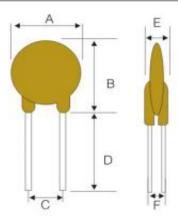




Radial Lead Resettable Polymer PTCs

SC135-2500CZ0D

Dimensions



Part Number	Dimensions (mm)					
r art Number	A (Max)	B (Max)	С (Тур)	D (Min)	E (Typ)	F (Typ)
SC135-2500CZ0D	27.5	31.5	10.2	7.6	4.1	1

Packaging Quantity

Part Number	Quantity (pcs/reel)	
SC135-2500CZ0D	200	